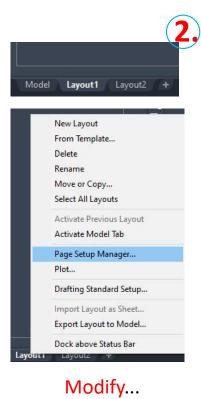
SKICA POLIGONSKOG VLAKA

Armando Slaviček

Layout

• Format Units

Length	Angle 📕
<u>T</u> ype:	Туре:
Decimal ~	 Decimal Degrees
Precision:	Precision:
0.0000 ~	0 ~
Insertion scale	
Insertion scale Units to scale inserted conter	nt:
	nt:
Units to scale inserted conter	nt:
Units to scale inserted conter Millimeters ~ Sample Output	nt:
Units to scale inserted conter Millimeters Sample Output 1.5,2,0039,0	nt:
Units to scale inserted conter Millimeters ~ Sample Output	nt: /
Units to scale inserted conter Millimeters Sample Output 1.5,2,0039,0	πt: -
Units to scale inserted conter Millimeters ~ Sample Output 1.5.2.0039,0 3<45,0	
Units to scale inserted conter Millimeters Sample Output 1.5,2,0039,0 3<45,0 Ughting	



	Current layout: Layout1 Bage setups Current page setup: <none> Set Current Bew Modify</none>
	Import Selected page setup details Device name: Microsoft Print to PDF Plotter: Microsoft Print To PDF Plot size: 297.00 x 420.00 mm (Portrait) Where: PORTPROMPT: Description:
🗛 Page Setup - Layout1	Display when creating a new layout glose Help
Page setup Name: <none></none>	Plot style table (pen assignments)
Printer/plotter	Display plot styles
Name: Microsoft Print to PDF	Properties Shaded viewport options
Plotter: Microsoft Print To PDF - Windows System	Driver - b 297 MM
Where: PORTPROMPT:	A Quality Normal
Description:	S S DPI 300
Paper size	Plot options
A3	Plot object lineweights Plot transparency
Plot area	Plot scale
What to plot: Window V Window<	Fit to paper Scale: 1:1
Plot offset (origin set to printable area) <u>x</u> : 0.00 mm <u>C</u> enter the plot <u>y</u> : 0.00 mm	1 mm = 1 unit Scale lineweights Plot upside_down
Preview	OK Cancel Help

A Page Setup Manager

×

Umetanje skice u Layout

Insert dwg Reference

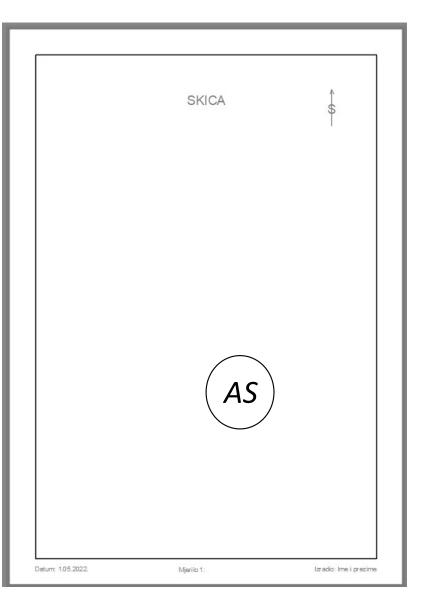
SKICA \$	Siete Internee File Image: Discussion of the series of	AS	
Datum: 1.05.2022. Mjerilo 1: Izradici Ime i prezime	Locate using Geographic Data	Datum: 1.05.2022. Mij	erilo 1: Izradio: Ime i prezime

SKICA

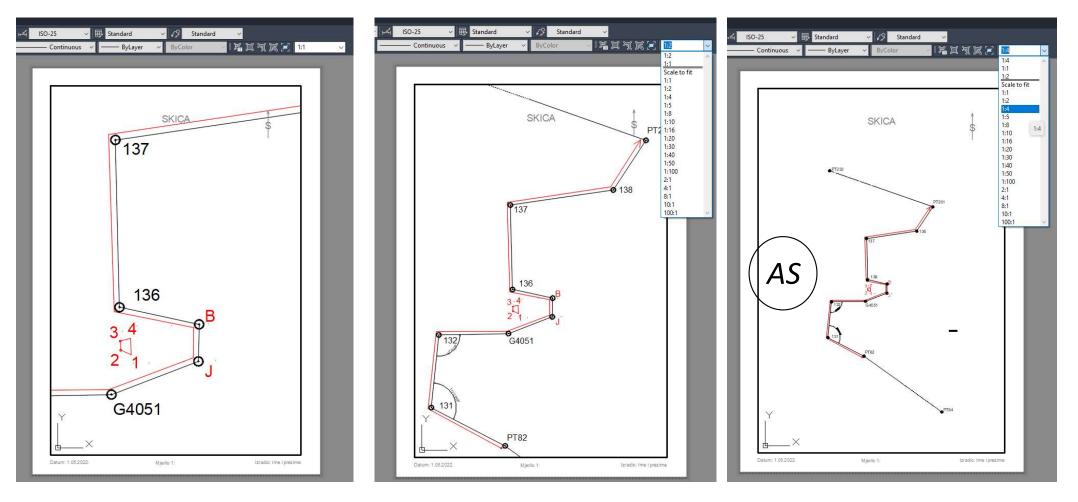
\$

VIEWPORTS

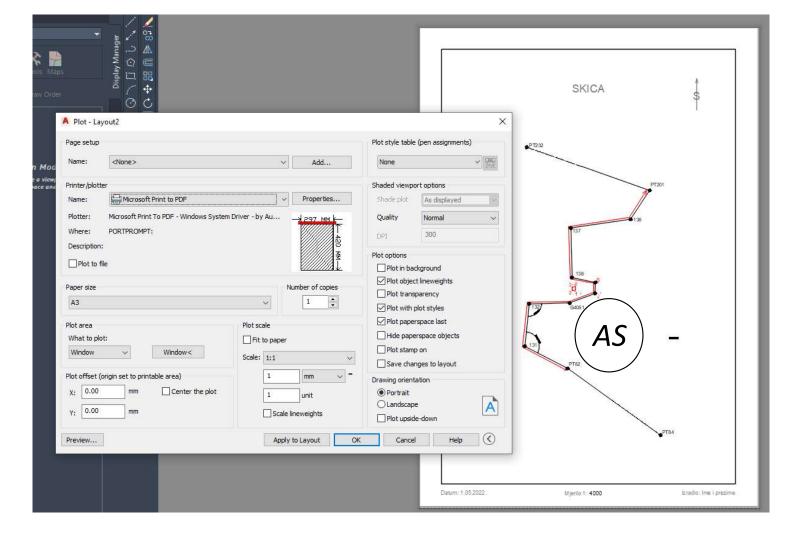
w Viewports Named	Viewports			
Current name: Si	ngle			
Standard <u>v</u> iewports:		Preview		
Active Model Configuration* Single Two: Vertical Two: Horizontal Three: Right Three: Left Three: Above Three: Below Three: Vertical Three: Vertical Four: Equal		Vis	View: *Current* ual style: 2D Wireframe	
/iewport Sp <u>a</u> cing:	<u>S</u> etup:	Change view to:	Visual Style:	
0.00	2D	✓ *Current*	✓ 2D Wireframe	~

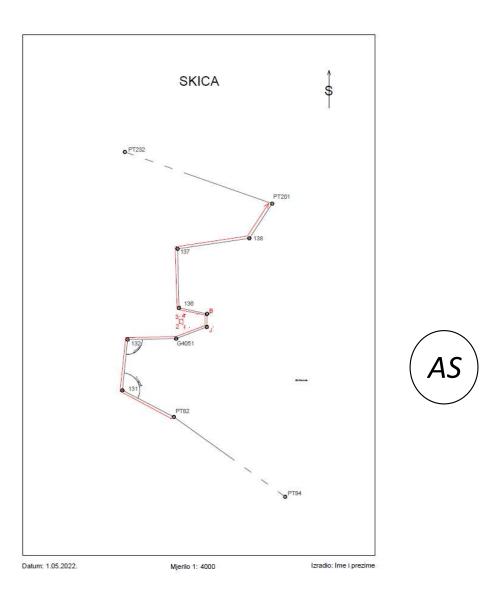


Odredi mjerilo



Plot







Zahvaljujem na pažnji.